



Product Discontinuation Notices

March 2, 2009

Photoelectric Sensors

No.2009069E

Discontinuation Notice of Photoelectric Sensors. E3T-SR3 series

Product Discontinuation



E3T-SR3[] (2 eyes-Retroreflective type) E39-R37 (Reflector)



E3T-SR4[] (Coaxial-Retroreflective type) E39-R37-CA (Reflector)

Recommended Replacement

Discontinuation date : The end of March, 2010

Caution on recommended replacement

For almost applications, there is no problem of the replacement. But the optics of E3T-SR4[] is changed and improved from E3T-SR3[]. Therefore we recommend testing under the using condition. Especially, for the applications below, there might be some problems of the replacement. So please test under the using condition.

- The case of detecting transparent or semitransparent objects
- The case of detecting at longer set distance than the rating sensing distance
- The case of using in positioning

Please refer to the "Characteristic" below for the details.

Difference from discontinued product

Model	Body Color	Dimen sions	Wire connection	Mounting Dimensions	Charact eristics	Operation ratings	Operation methods
E3T-SR4[]	*	**	**	**	*	*	**
E39-R37-CA	*	**	**	**	*	*	**

** : Fully compatible

* : The change is a little/Almost compatible

-- : Not compatible

- : No corresponding specification

OMRON Corporation

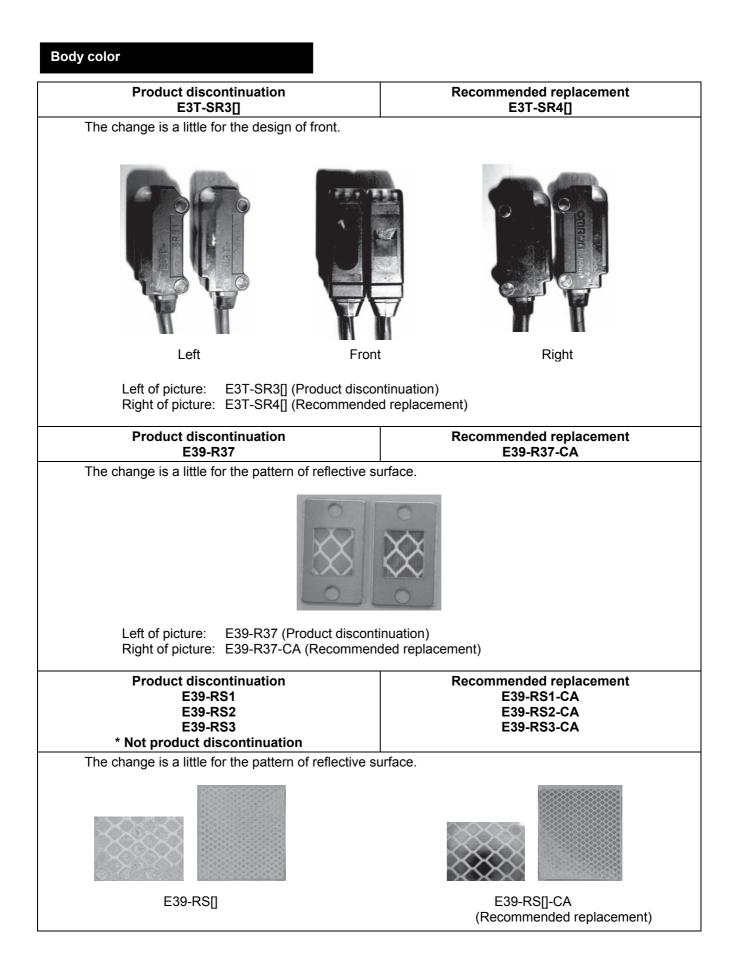
20100921(1)

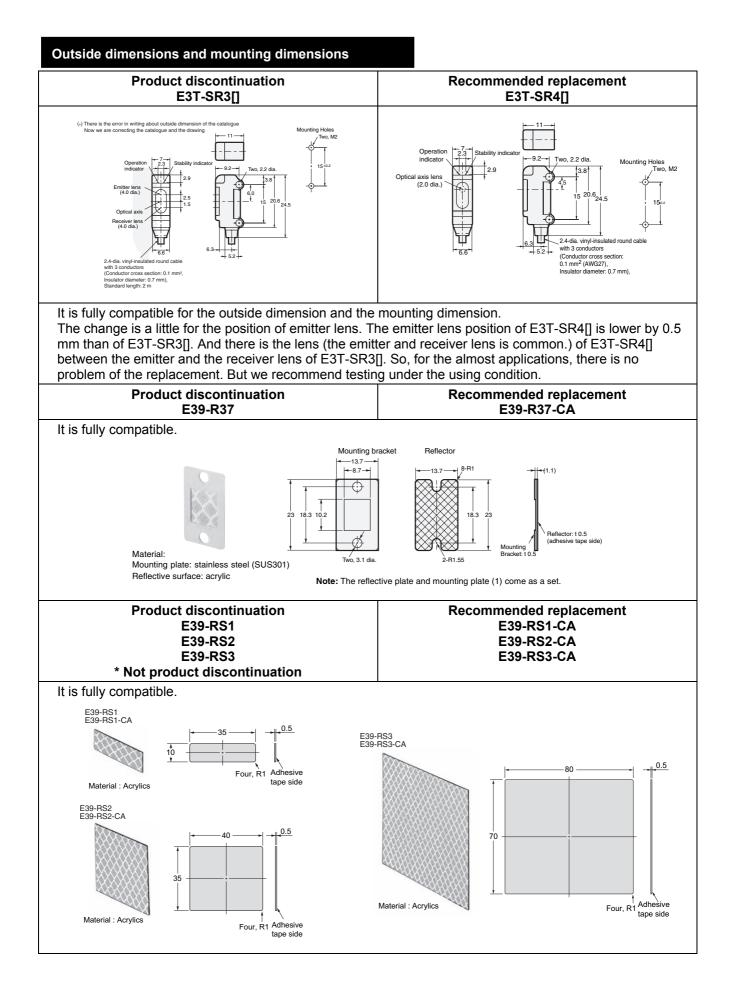
Industrial Automation Company

Product Discontinuation and recommended replacement				
Product discontinuation	Recommended replacement			
E3T-SR31 2M	E3T-SR41-S 2M			
E3T-SR32 2M	E3T-SR42-S 2M			
E3T-SR33 2M	E3T-SR43-S 2M			
E3T-SR34 2M	E3T-SR44-S 2M			
E3T-SR31 5M	E3T-SR41-S 5M			
E3T-SR32 5M	E3T-SR42-S 5M			
E3T-SR33 5M	E3T-SR43-S 5M			
E3T-SR34 5M	E3T-SR44-S 5M			
E3T-SR31R 2M	E3T-SR41R-S 2M			
E3T-SR32R 2M	E3T-SR42R-S 2M			
E3T-SR33R 2M	E3T-SR43R-S 2M			
E3T-SR34R 2M	E3T-SR44R-S 2M			
E3T-SR33 15M	E3T-SR43-S 15M			
E3T-SR31-ECON 0.3M	E3T-SR41-ECON-S 0.3M			
E3T-SR32-ECON 0.3M	E3T-SR42-ECON-S 0.3M			
E3T-SR31-ECON 2M	E3T-SR41-ECON-S 2M			
E3T-SR32-ECON 2M	E3T-SR42-ECON-S 2M			
E3T-SR31-M1TJ 0.3M	E3T-SR41-M1TJ-S 0.3M			
E3T-SR32-M1TJ 0.3M	E3T-SR42-M1TJ-S 0.3M			
E3T-SR33-M1TJ 0.3M	E3T-SR43-M1TJ-S 0.3M			
E3T-SR34-M1TJ 0.3M	E3T-SR44-M1TJ-S 0.3M			
E3T-SR31-M3J 0.3M	E3T-SR41-M3J-S 0.3M			
E3T-SR32-M5J 0.3M	E3T-SR42-M5J-S 0.3M			
E3T-SR33-M5J 0.3M	E3T-SR43-M5J-S 0.3M			
E3T-SR34-M5J 0.3M	E3T-SR44-M5J-S 0.3M			
E3T-SR34-M5J 1M	E3T-SR44-M5J-S 1M			
E3T-SR31-C 2M	E3T-SR41-C 2M			
E3T-SR31-C 5M	E3T-SR41-C 5M			
E3T-SR31-C1 0.3M	E3T-SR41-C1 0.3M			
E39-R37	E39-R37-CA			
E39-RS1 *	E39-RS1-CA			
E39-RS2 *	E39-RS2-CA			
E39-RS3 *	E39-RS3-CA			

Product Discontinuation and recommended replacement

* They are not discontinued products. But it is not compatible for reflectors. So if they are used with E3T-SR3[], please replace the set of E3T-SR3[] and them to the set of E3T-SR4[] and E39-RS[]-CA.



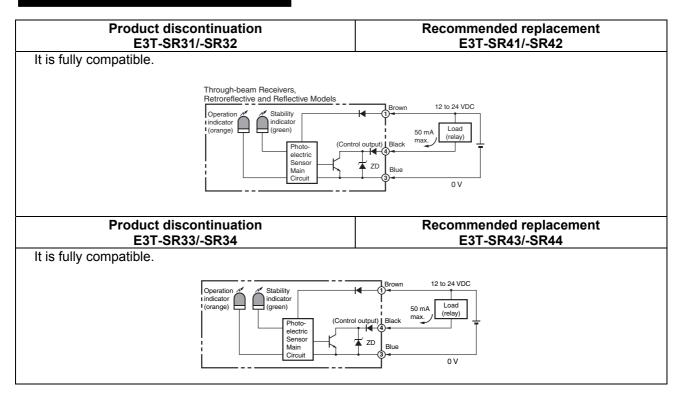


Rating and specifications

Please note the available reflectors with each sensor.

			liscontinuation T-SR3[]		nded replacement 3T-SR4[]		
Sensing distance		100mm[10mm] (using the refle		100mm[10mm]	ector E39-R37-CA)		
Standard set	nsing object	Opaque, 27-mm dia. min					
Minimum de object (typic		Opaque, 2-mm o	Opaque, 2-mm dia. (sensing distance of 100mm)				
Directional	angle	2 to 20°					
Light source (wavelength		Red LED (wavel	length = 650nm)				
Power supp	ly voltage	12 to 24 VDC +/	-10%, ripple(p-p) 10% m	ax.			
Current con	sumption	20 mA max.					
Control out	put	Load power supply voltage: 26.4 VDC max. Load current: 50 mA max. residual voltage: 2 V max. for load current of 10 to 50 mA 1 V max. for load current of less than 10 mA Open-collector output Light ON: E3T-SR[]1 / -SR[]3 Dark ON: E3T-SR[]2 / -SR[]4					
Protection of	circuits	Power supply and control output reverse polarity protection Output short-circuit protection Mutual interference prevention					
Response ti	me	Operate or reset	t: 1ms max.				
Ambient illu	mination	Sunlight: 10,000					
Ambient ten range	nperature	Operating: -25 to 55 °C Storage: -40 to 70 °C (with no icing or condensation)					
Ambient hu range	midity	Operating: 35 to 85% Storage: 35% to 95% (with no condensation)					
Insulation re	esistance	20 MΩ min. at 500 VDC					
Dielectric st	rength	1,000 VAC, 50/60 Hz for 1 minuet					
Vibration re	sistance	Destruction: 10 to 2,000 Hz, 1.5-mm double amplitude or 300 m/s ² for 0.5 hrs each in X, Y, and Z directions					
Shock resis	tance	Destruction: 1,000 m/s ² 3 times each in X, Y, and Z directions					
Degree of p	rotection	IP67 (IEC60529)				
Connection			lard length: 2 m)				
Weight		Approx. 40 g					
	Case	PBT (polybutyle	ne terephthalate)				
Materials	Dianlay						
	Lens	Methacrylic resir	า				
Accessories		Instruction manu Installation philli washers, flat wa Reflector (refer t	ual ps screws, nuts, spring shers to the table below)	washers, flat wa Reflector (refer t	llation phillips screws, nuts, spring lers, flat washers lector (refer to the table below)		
	-		Attached reflector E39-R37 nothing	Model E3T-SR4[]-S E3T-SR4[]	Attached reflector E39-R37-CA E39-R4		
				E3T-SR4[]-C	nothing		

Wire Connection



Reflector

It is not compatible for reflectors.

So please replace to the set of recommended sensor and reflector.

	Sensing distance	Product discontinuation E3T-SR3[]	Recommended replacement E3T-SR4[]
Small reflector	200mm[30mm]	nothing	E39-R4 (attached to E3T-SR4[])
	100mm[10mm]	E39-R37 (attached to E3T-SR3[])	E39-R37-CA (attached to E3T-SR4[]-S)
Tape reflector	100mm[10mm]	E39-RS1 * (not attached to sensor)	E39-RS1-CA (not attached to sensor)
	100mm[10mm]	E39-RS2 * (not attached to sensor)	E39-RS2-CA (not attached to sensor)
	100mm[10mm]	È39-RS3 * (not attached to sensor)	E39-RS3-CA (not attached to sensor)

*Not product discontinuation

Characteristic

The optics of E3T-SR4[] is changed and improved from E3T-SR3[]. Therefore, at the rating sensing distance, the excess gain of E3T-SR4[] is higher than of E3T-SR3[]. And the maximum sensing distance of E3T-SR4[] is shorter than of E3T-SR3[]. But E3T-SR4[] is the same as E3T-SR3[] for the rating sensing distance. Please refer to the graph below for the detail.

For almost applications, there is no problem of the replacement. But, for the applications below, there might be some problems of the replacement. So we recommend testing under the using condition.

- The case of detecting transparent or semitransparent objects

It might not be possible to detecting them, because the excess gain of E3T-SR4[] is higher than of E3T-SR3[]. Please examine to replace to the sensor that have function of sensitivity adjustment (Ex. fiber sensor).

- The case of detecting at longer set distance than the rating sensing distance

The sensing distance might not be enough, because the maximum sensing distance of E3T-SR4[] is shorter than of E3T-SR3[]. If it is possible to replace to through-beam type, please examine E3T-ST/-FT. If it is necessary to replace to retro-reflective type, please examine E3Z-R.

- The case of using in positioning

The position of detecting might be changed, because there is some difference for the characteristic and the lens position. Please examine to change and adjust the mounting position.

<Excess gain vs. Set distance>

About the difference between E3T-SR4[] and E3T-SR3[]

- For the rating sensing distance (set distance: 10 to 100 mm), the excess gain of E3T-SR4[] is higher than of E3T-SR3[].
- For over the rating sensing distance (set distance: over 100 mm),
- the excess gain of E3T-SR4[] is less than of E3T-SR3[].

And the maximum sensing distance of E3T-SR4[] is shorter than of E3T-SR3[].

<Parallel operating range>

About the difference between E3T-SR4[] and E3T-SR3[]

- For the rating sensing distance (set distance: 10 to 100 mm), it is fully compatible at the rating sensing distance.
- For over the rating sensing distance (set distance: over 100 mm), the operating range of E3T-SR4[] is smaller than of E3T-SR3[].

And the maximum sensing distance of E3T-SR4[] is shorter than of E3T-SR3[].